

Home

Journal Rankings

**Country Rankings** 

Viz Tools

Help

About Us

## Schoarly research journal

Rapid index and hard copies printig and shipping to every corner of the world.

iiste.org

OPEN

## **IOP Conference Series: Materials Science and Engineering**

Country United Kingdom - IIII SIR Ranking of United Kingdom

Subject Area and Category

Engineering

Engineering (miscellaneous)

**Materials Science** 

Materials Science (miscellaneous)

H Index

**Publisher** 

Publication type Conferences and Proceedings

> ISSN 17578981, 1757899X

Coverage

2009-ongoing

Scope

The open access IOP Conference Series provides a fast, versatile and cost-effective proceedings publication service for your conference. Key publishing subject areas include: physics, materials science, environmental science, bioscience, engineering, computational science and mathematics.



Homepage

How to publish in this journal

Contact

Join the conversation about this journal

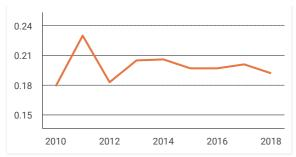
## Schoarly research journal

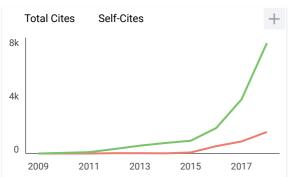
Rapid index and hard copies printig and shipping to every corner of the world.

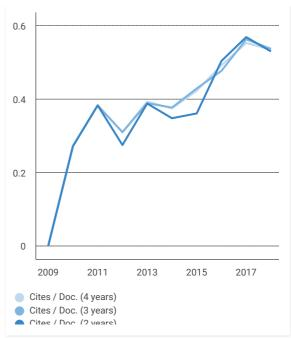
**OPEN** iiste.org

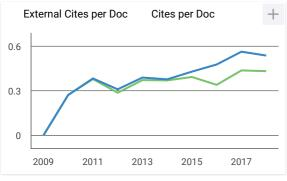
SJR

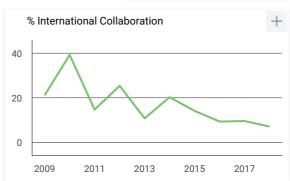
Citations per document

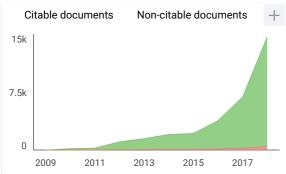


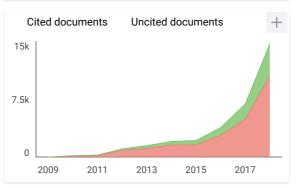














#### **PAPER • OPEN ACCESS**

## Foreword

To cite this article: 2019 IOP Conf. Ser.: Earth Environ. Sci. 370 011001

View the <u>article online</u> for updates and enhancements.

doi:10.1088/1755-1315/370/1/011001

#### **FOREWORD**

Their great diversity and potential makes the development of marine and fisheries resources a priority for Indonesia, and a key orientation of long-term development planning. The development of valuable maritime and fishery resources has been encouraged by the government as a means to achieve food security and economic independence.

These abundant marine and fisheries resources are the mainstay of Indonesia's efforts to achieve Sustainable Development Goal (SDG) number 14: "Conserve and sustainably use the oceans, seas and marine resources for sustainable development".

As a contribution towards achieving SDG 14, each year the Faculty of Marine Science and Fisheries at Universitas Hasanuddin holds a national and international marine and fisheries symposium. The theme of the 2019 Symposium is "Managing Aquatic Resources for Sustainable Development". This symposium will provide opportunities for participants to exchange information, knowledge and experience, as well as to initiate partnerships for research and outreach activities in the field of marine science and fisheries. These exchanges and partnerships will contribute towards enhancing the potential, development and utilization of marine and fishery resources in sustainable ways.

A warm welcome to the researchers and participants from a wide cross-section of the marine and fisheries sector and thank you for coming to taking part in this Universitas Hasanuddin Marine Science and Fisheries Symposium. A heartfelt thank you is also due to the many people and organisations that have provided support or contributed in any way towards the successful realisation of this Symposium. May all the contributions made during this event provide valuable input to support marine and fisheries development in Indonesia.

Makassar, 5 September 2019 Dean,

Dr.Ir.St Aisjah Farhum, MSi

#### **PAPER • OPEN ACCESS**

## Organizing Commitee

To cite this article: 2019 IOP Conf. Ser.: Earth Environ. Sci. 370 011002

View the <u>article online</u> for updates and enhancements.

doi:10.1088/1755-1315/370/1/011002

#### Organizing Commitee

: Dr. Ir. St. Aisjah Farhum, M.Si. Steering Person in charge : Prof. Dr. Ir. Rohani AR., M.Si Coordinator : Dr. Sri Suro Adhawaty, SE., M.Si.

Secretary for international Symp : Dr. Yayu Anugrah La Nafie, ST., M.Sc.

Secretary for national symp : Dr. Nursinah Amir, S.P.i., MP

Treasure : Syafri Amma, SE

#### **Event and logistic division**

- Dr. Nita Rukminasari, S.Pi., MP.
- Dr. Alfa F.Nelwan, M.Si
- Dr. Ir. Nadiarti, M.Sc.
- Dr. Wasir Samad, S.Si., M.Si.
- Dr. Ir. Mardiana E. Fachry, MS.
- Dra. Husni Husain, MAP
- Resky Dwiyanti Risa B., S.Pi., M.Si

#### Registration and full paper division

- Dr. Supriadi, ST., M.Si.
- Dr. Ir. Siti Aslamyah, MP.
- Dr. Marlina Achmad, S.Pi., M.Si.
- Dr. Ir. Khusnul Yaqin, M.Sc.
- Dr. Amir Hamzah Muhiddin, M.Sc
- Kasmiati, STP., MP. Ph.D.
- Moh. Tauhid Umar, S.Pi., MP.
- Arham, S.Kom.

#### Financial division

- Asmi Citra Malina, S.Pi., M.Agr., Ph.D
- Prof. Dr. Ir. Chair Rani, M.Si
- Dr. Siti Fakhriyah, S.Pi, M.Si
- Prof. Dr. Amran Saru, ST., M.Si.
- Suriani, SE.

#### **Equipment and transportation division**

- Fahrul, S.Pi, M.Si
- Ir. Ilham Jaya, MM
- Ridwan, S.Sos., MM.
- Khaerunnisa Rahman, SE. M.Ak.
- Lini Hendrinita Samiadji, S.TP
- Muh. Nur, SE
- Sunardi, S.Sos.
- Rahmat Hidayat, S.Pi
- Sahabuddin

#### **PAPER • OPEN ACCESS**

## Statement of Peer Review

To cite this article: 2019 IOP Conf. Ser.: Earth Environ. Sci. 370 011003

View the <u>article online</u> for updates and enhancements.

IOP Conf. Series: Earth and Environmental Science **370** (2019) 011003 doi:10.1088/1755-1315/370/1/011003 **Statement of Peer Review** 

All papers published in this volume of IOP Conference Series: Earth and Environmental Science (EES) (ISSN: 1755-1315) have been peer reviewed through processes administered by the proceeding Editors. Reviews were conducted by expert referees to the professional and scientific standards expected of a proceeding journal published by IOP Publishing

Published under licence by IOP Publishing Ltd

This site uses cookies. By continuing to use this site you agree to our use of cookies. To find out more, see our Privacy and Cookies policy.

**A** *NOTICE*: Our engineering team is currently investigating significant increases in our website traffic. As they do so, it is possible that you will experience a degraded performance on IOPscience. We appreciate your patience as we work to resolve this situation

## Table of contents

#### Volume 370

#### November 2019

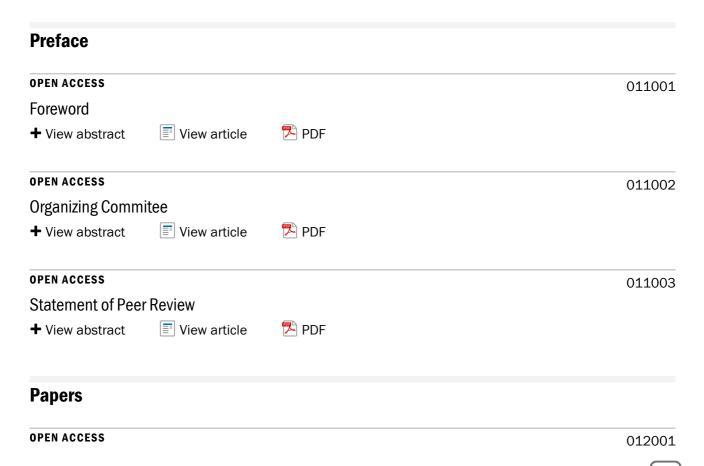
◆ Previous issue Next issue ➤

## The 2nd International Symposium on Marine Science and Fisheries (ISMF2) - 2019 22 June 2019, Makassar, Indonesia

Accepted papers received: 08 October 2019

Published online: 03 December 2019

View all abstracts



wetlands in Sigi District, Central Sulawesi, Indonesia S Ndobe, Rusaini, A Masyahoro, N Serdiati, Madinawati and A M Moore 🄼 PDF View article ♣ View abstract **OPEN ACCESS** 012002 Environmental Geochemistry of Heavy Metals and Plagioclase Background Enrichment Factor in Coastal Sediments at Lumpue - Parepare, South Sulawesi, Indonesia A Tongggiroh, A M Imran and S Haerany **+** View abstract View article 🄼 PDF **OPEN ACCESS** 012003 Participatory mapping and unmanned aerial vehicle (UAV) images for developing village level coastal geoinformation N Nurdin, D F Inaku, A R Rasyid, A R Jalil, A Alimuddin, Agus, M Akbar As and S Q Al Azizi View article 🄁 PDF **+** View abstract **OPEN ACCESS** 012004 Mapping distribution patterns of skipjack tuna during January-May in the Makassar Strait M Zainuddin, M I Amir, A Bone, S A Farhum, R Hidayat, A R S Putri, A Mallawa, Safruddin and M Ridwan ■ View article PDF **+** View abstract **OPEN ACCESS** 012005 Production of Pacific whiteleg shrimp, *Litopenaeus vannamei* through implementation of rapid biofloc technology N A Kasan, A S Kamaruzzan, A I A Rahim, A N Ishak, I Jauhari and M Ikhwanuddin View article **+** View abstract PDF **OPEN ACCESS** 012006 Physico-chemical characteristics and amino acid profile of fermented sauce made from tuna loin by-product M R Wenno and C R M Loppies 🔁 PDF **+** View abstract View article OPEN ACCESS 012007 Preliminary note on the morphological characters of *penja* (amphidromous goby postlarvae) in West Sulawesi and Gorontalo Bay Nurjirana, A Haris, F M Sahami, P Keith and A I Burhanuddin **+** View abstract View article 🔼 PDF **OPEN ACCESS** 012008

Meristic characters and length-weight relation of climbing perch (*Anabas testudineus*) from

Effect of oceanogr fishing in the Maka		on skipjack tuna catches from FAD versus free-swimmi	ng school
_		Mustapha and R Hidayat	
<b>+</b> View abstract	View article	PDF	
OPEN ACCESS			012009
	am ( <i>Tridacna deras</i>	sa) juveniles as non-target organisms after	012009
	•	ns suitable for anaesthetising ornamental fish	
	, L Fachruddin and I	_	
<b>+</b> View abstract	View article	PDF	
OPEN ACCESS			012010
•	•	idth frequency distribution of blue swimming crabs amongan, East Java	012010
M A Rahman, F Iran	awati, A B Sambah a	and D G R Wiadnya	
<b>+</b> View abstract	View article	PDF	
OPEN ACCESS			012011
The effect of common survival rate of tila		ment with <i>Piper betle</i> leaf extract on the growth and <i>niloticus</i> )	
S S Agustina			
<b>→</b> View abstract	View article	PDF	
OPEN ACCESS			012012
A Microcosm Mult	itrophic Aquacultu	re System	
A Tuwo, I Yasir, J Tre	esnati, Mutmainnah,	R Aprianto, A Yanti, A D Bestari and M Nakajima	
<b>+</b> View abstract	View article	PDF	
OPEN ACCESS			012013
_	•	s for edu-tourism based on macrozoobenthos nal fish ponds of Hasanuddin University	
A Saru, M Lanuru, S	Mashoreng, Y Jubh	ari and M Ilham	
+ View abstract	View article	PDF	
OPEN ACCESS			012014
Species diversity of Sulawesi, Indones	•	by fishermen in the Spermonde Islands, South	
I Yasir, J Tresnati, A	Yanti, P Y Rahmani,	R Aprianto and A Tuwo	
<b>+</b> View abstract	View article	PDF	
OPEN ACCESS			012015
Long-Term Monito the Spermonde Is	_	pecies Composition in the Catch of Fishermen from vesi, Indonesia	+

J Tresnati, I Yasir, R Aprianto, A Yanti, P Y Rahmani and A Tuwo	
<b>+</b> View abstract       ▼ PDF	
OPEN ACCESS	012016
Maturity stages of the redbreasted wrasse <i>Cheilinus fasciatus</i>	
J Tresnati, I Yasir, A Yanti, R Aprianto, P Y Rahmani and A Tuwo	
<b>+</b> View abstract       ▼ View article       PDF	
OPEN ACCESS	012017
Cultivated seaweed carbon sequestration capacity	
S Mashoreng, Y A La Nafie and R Isyrini	
<b>+</b> View abstract       ▼ View article       PDF	
OPEN ACCESS	012018
Morphological and genetic analysis of <i>Gracilaria</i> sp. cultured in ponds and coastal waters	
N I S Arbit, S B A Omar, E Soekendarsi, I Yasir, J Tresnati, Mutmainnah and A Tuwo	
<b>+</b> View abstract       ▼ View article       PDF	
OPEN ACCESS	012019
Comparative study on the growth, carotenoid, fibre and mineral content of the seaweed Caulerpa lentillifera cultivated indoors and in the sea	
R Syamsuddin, H Y Azis, Badraeni and Rustam	
<b>+</b> View abstract       ▼ PDF	
OPEN ACCESS	012020
Enrichment of commercial feed for striped snakehead fry ( <i>Channa striata</i> ) with golden snail ( <i>Pomacea</i> sp.) flour	
S Ndobe, S F Mangitung, R Bardi, Madinawati, D T Tobigo and A M Moore	
<b>+</b> View abstract       ▼ PDF	
OPEN ACCESS	012021
Analysis of coral reef benthic cover changes around Kapoposang Island, Pangkep Regency, South Sulawesi using multi-temporal remote sensing imagery	
A Faizal, A F Raazy and A Rasyid	
<b>+</b> View abstract	
OPEN ACCESS	012022
Perspectives on seagrass ecosystem services from a coastal community	
R Ambo-Rappe, Y A. La Nafie, A A Marimba, L C. Cullen-Unsworth and R K. Unsworth  View abstract  PDF	

**OPEN ACCESS** 

Design Viability o	f Purse Seiners Ope	erating in Bone Regency, South Sulawesi, Indonesia	
S A Farhum, M Zaiı	nuddin, A F P Nelwan	, A A Pangera and R D Risa	
<b>◆</b> View abstract	View article	PDF	
OPEN ACCESS			012024
Nursery Performa Using Different Ty		olothuria scabra Juveniles in Tidal Earthen Pond	
M Firdaus and L F	Indriana		
◆ View abstract	View article	PDF	
OPEN ACCESS			012025
		ming Households: A Case study from Bungin Permai SE) Sulawesi, Indonesia	
M Rahim, L O M As	slan, Ruslaini, S A A Ta	aridala, N I Wianti, A Nikoyan, Budiyanto and H Hafid	
<b>→</b> View abstract	View article	PDF	
OPEN ACCESS			012026
	•	amara Linn) Extract to Prevent Ice-ice Disease and Kappaphycus alvarezii	
R S Patadjai, I Nur	and S Kamri		
<b>→</b> View abstract	View article	PDF	
OPEN ACCESS			012027
	nship among steroio scavenger activity	ds from Sulawesi Tenggara's sponge <i>Clathria</i> sp.	
I Sahidin, Baru Sac	larun, La Ode M. Asla	an, Wahyuni, M. Hajrul Malaka and Adryan Fristiohady	
◆ View abstract	View article	PDF	
OPEN ACCESS			012028
Coral Disease Pre		ctinian Corals at Prigi Bay, Trenggalek, East Java	
◆ View abstract	View article	PDF	
OPEN ACCESS			012029
	astoma malabathrio Portunus pelagicus)	cum leaf extract on growth and spawning of blue	
N Alam, Y Fujaya, H	Haryati, D K Sari, M A	chmad, M Rusdi and N Farizah	
<b>→</b> View abstract	View article	PDF	
OPEN ACCESS			012030
•		erial activity of honey collected from East Nusa bacteria in aquaculture	
Y Salosso	, 5	·	+

◆ View abstract	View article	PDF	
OPEN ACCESS			012031
Habitat characteri	stics and distribution	on of flyingfish in Fak-Fak and surrounding waters	012001
		nia, S Tabay, D Parenden and A S Ananta	
◆ View abstract	View article	PDF	
OPEN ACCESS			012032
Antioxidant, antiba	acterial and antifur	ngal activity of edible coating chitosan-galactose	
Rieny Sulistijowati, F	Rahim Husain, Muha	mmad Cakra Datau and Kusbidinandri	
<b>→</b> View abstract	View article	PDF	
OPEN ACCESS			012033
	ge Combination an np Juveniles in Pon	d Feeding Frequency on Growth and Survival Rate ds	
Z Zainuddin, S Aslar	myah, K Nur and Hac		
◆ View abstract	View article	PDF	
OPEN ACCESS			012034
Diversity of attach	ed marine life in di	fferent types of artificial timber reefs	
J F Alam, T Yamamo	oto, T Umino, S Nakal	_	
♣ View abstract	View article	PDF	
OPEN ACCESS			012035
		n, <i>Balistoides viridescens</i> (Bloch and Schneider, s) from the Spermonde Archipelago Waters	
M Afrisal, Nurjirana,	Irmawati and A I Bu	rhanuddin	
◆ View abstract	View article	PDF	
OPEN ACCESS			012036
Analysis of biologi Sulawesi	cal aspects of Scot	tish seine net catches in Mamuju waters, West	
Najamuddin, M Palo	o, A Assir, A Asni and	Busman	
◆ View abstract	View article	PDF	
OPEN ACCESS			012037
	•	s grafted from tissue-cultured and local strain n content of the Red Seaweed <i>(Kappaphycus alvarezi</i>	i) using a
A L Embi, L O M Asla	an, W Iba, A B Patadj	ai and E Sulistiani	
♣ View abstract	View article	PDF	

OPEN ACCESS	012038
Comparing skipjack tuna catch and oceanographic conditions at FAD locations in the Gulf of Bone and Makassar Strait	
R Hidayat, M Zainuddin, A Mallawa, M A Mustapha and A R S Putri	
<b>+</b> View abstract       ▼ PDF	
OPEN ACCESS	012039
Evisceration rate of sandfish <i>Holothuria scabra</i> during transportation	
A Tuwo, I Yasir, J Tresnati, R Aprianto, A Yanti, A D Bestari, Syafiuddin and M Nakajima	
<b>+</b> View abstract       ▼ PDF	
OPEN ACCESS	012040
Biological aspects of Indian scad ( <i>Decapterus russelli</i> Ruppell, 1830) in south site of Madura Strait Waters, East Java	
G Bintoro, T D Lelono, Rudianto and N D Utami	
<b>+</b> View abstract       ▼ PDF	
OPEN ACCESS	012041
The introduced Banggai cardinal fish <i>(Pterapogon kauderni)</i> population in Ambon Island, Indonesia	
K Wibowo, U Y Arbi and I B Vimono	
<b>+</b> View abstract       ▼ PDF	
OPEN ACCESS	012042
Water bird habitat suitability analysis in an urban coastal wetland (case study: Lantebung mangrove ecotourism area)	
A Purify, N Nurdin, R I Maulani and M Lanuru	
<b>+</b> View abstract       ▼ PDF	
OPEN ACCESS	012043
Grafting of <i>Kappaphycus alvarezii</i> seedlings using different seedling sources in Sasara Coastal Waters, Buton Utara, Southeast (SE) Sulawesi, Indonesia	
Armin, L O M Aslan, A B Patadjai, W Iba, Yusnaeni and W H. Muskita	
<b>+</b> View abstract       ▼ PDF	
OPEN ACCESS	012044
The Effect of Different Oblique Incision Length in Slide-Slipped Grafting using Tissue Cultured and Local Seedlings on the Growth of Seaweed ( <i>Kappaphycus alvarezii</i> ) in Sa Waters, Kulisusu Bay, Buton Utara, SE Sulawesi, Indonesia	sara Coastal
R Hasriah, L O M. Aslan, W Iba, A B Patadjai, Ruslaini, M Balubi and E Sulistiani	
<b>+</b> View abstract          ☑ View article        PDF	
OPEN ACCESS	012045

Management Area-713 Safruddin, B Aswar, M Rijal Ashar, R Hidayat, Y K Dewi, M. T Umar, S. A Farhum, A Mallawa and M Zainuddin View article 🄼 PDF **★** View abstract **OPEN ACCESS** 012046 Biodiversity of lobster larvae (*Panulirus* spp.) from the Indonesian Eastern Indian Ocean A Setyanto, Soemarno, D G R Wiadnya and C Prayogo View article PDF + View abstract **OPEN ACCESS** 012047 The effect of differences in feed protein raw materials on the glycogen content, metamorphosis rate of mangrove crab larvae (Scylla olivacea) and feed price Haryati, Y Fujaya and E Saade View article PDF ♣ View abstract **OPEN ACCESS** 012048 The association of economically important fish with mangroves in Maumere Bay, Indonesia A Vincentius, M N Nessa, J Jompa, A Saru, M Hatta and N Rukminasari View article PDF **+** View abstract **OPEN ACCESS** 012049 Evaluating Ecotourism Development in Bontang: Water Quality, Compatibility, and **Carrying Capacity** Aspiany, Sutrisno Anggoro, Frida Purwanti and Bambang Indratno Gunawan View article **+** View abstract 🄼 PDF **OPEN ACCESS** 012050 Preliminary study: human trampling effects on seagrass density N Nurdin, Y La Nafie, M T Umar, M Jamal and A Moore View article 🄁 PDF **OPEN ACCESS** 012051 Macroscopic characteristics of the gonad maturity stages of dusky parrotfish *Scarus* niger A Yanti, I Yasir, P Y Rahmani, R Aprianto, A Tuwo and J Tresnati View article 🔼 PDF ♣ View abstract **OPEN ACCESS** 012052 Exploring Biodiversity and Monitoring Genetic Resources of Aquatic Plants in Manado, North Sulawesi, Indonesia

M F I Nugraha, R Koneri, A Julzarika, Reflinur, W Enggarini, R Yunita, M A Radjamuddin and H Novita

The Fishing Ground of Large Pelagic Fish during the Southeast Monsoon in Indonesian Fisheries

OPEN ACCESS			012053
		oost moratorium of <i>Cantrang</i> fishing gear (case one Bay in Indonesia)	
Sri Suro Adhawati a	and Achmar Mallawa		
<b>◆</b> View abstract	View article	PDF	
OPEN ACCESS			012054
•	nics and feeding ha oast of East Java wa	bits of <i>Euthynnus affinis, Auxis thazard</i> , and <i>Auxis</i> aters	
Tri Djoko Lelono an	d Gatut Bintoro		
<b>◆</b> View abstract	View article	PDF	
OPEN ACCESS			012055
Histopathological cestode <i>Senga ro</i>	•	estine of <i>Channa micropeltes</i> infected with the	
		ddin Abdul Hadi, Mohd Fazrul Hisam Abd Aziz, Wahidah W ismiyati and Mohd Ihwan Zakariah	ahab,
<b>→</b> View abstract	View article	PDF	
OPEN ACCESS			012056
Bridging a new co Indonesia	oncept of fisheries s	ubsidies policy to support sustainable fisheries in	
Muhammad Nur			
	View article	PDF	
Muhammad Nur	View article	PDF	012057
<ul><li>Muhammad Nur</li><li></li></ul>	nd the pattern of ye	PDF ellowfin tuna <i>(Thunnus albacares)</i> fishing season in	012057
Muhammad Nur  + View abstract  OPEN ACCESS  The productivity a	and the pattern of ye		012057
Muhammad Nur  + View abstract  OPEN ACCESS  The productivity a Morotai Island wa	and the pattern of ye		012057
Muhammad Nur  View abstract  OPEN ACCESS  The productivity a  Morotai Island wa  Titien sofiati and Di	and the pattern of yeaters jainudin Alwi	ellowfin tuna <i>(Thunnus albacares)</i> fishing season in	
Muhammad Nur  + View abstract  OPEN ACCESS  The productivity a Morotai Island wa Titien sofiati and Di  + View abstract  OPEN ACCESS	and the pattern of ye aters jainudin Alwi View article	ellowfin tuna <i>(Thunnus albacares)</i> fishing season in	
Muhammad Nur  + View abstract  OPEN ACCESS The productivity a Morotai Island wa Titien sofiati and Di  + View abstract  OPEN ACCESS Development stra	and the pattern of ye aters jainudin Alwi View article	ellowfin tuna <i>(Thunnus albacares)</i> fishing season in PDF  production of seaweed in Takalar District	
Muhammad Nur  + View abstract  OPEN ACCESS The productivity a Morotai Island wa Titien sofiati and Di  + View abstract  OPEN ACCESS Development stra	and the pattern of yeaters jainudin Alwi View article	ellowfin tuna <i>(Thunnus albacares)</i> fishing season in PDF  production of seaweed in Takalar District	
Muhammad Nur  + View abstract  OPEN ACCESS The productivity a Morotai Island wa Titien sofiati and Di  + View abstract  OPEN ACCESS Development stra Hamzah Tahang, G	and the pattern of yeaters jainudin Alwi View article stegy and increased	ellowfin tuna <i>(Thunnus albacares)</i> fishing season in  PDF  production of seaweed in Takalar District	012058
Muhammad Nur  + View abstract  OPEN ACCESS The productivity a Morotai Island wa Titien sofiati and Di  + View abstract  OPEN ACCESS Development strathamzah Tahang, G  + View abstract  OPEN ACCESS Effects of increasi	and the pattern of yeaters jainudin Alwi  View article  ategy and increased unarto Latama and K	ellowfin tuna (Thunnus albacares) fishing season in  PDF  production of seaweed in Takalar District asri PDF  d nitrate concentration on cell abundance, growth	012058
Muhammad Nur  + View abstract  OPEN ACCESS  The productivity a Morotai Island wa Titien sofiati and Di  + View abstract  OPEN ACCESS  Development strathamzah Tahang, G  + View abstract  OPEN ACCESS  Effects of increasing rate, biomass and	and the pattern of yeaters jainudin Alwi  View article  ategy and increased unarto Latama and K  View article  ing temperature and d free fatty acid of Ta	ellowfin tuna (Thunnus albacares) fishing season in  PDF  production of seaweed in Takalar District asri PDF  d nitrate concentration on cell abundance, growth	012057 012058 012059

**OPEN ACCESS** 012060 Seasonal variation in growth and carrageenan yield of *Kappaphycus alvarezii* (Doty) Doty farmed using mass selection in Bungin Permai Coastal Waters, South Konawe District, Southeast (SE) Sulawesi, Indonesia La Ode M. Aslan, Rahmad S. Patadjai, Ruslaini, Irwan J. Effendy, Abdul H. Sarita, Siti Amina, Nuraeni and Armin 🄼 PDF View article **★** View abstract **OPEN ACCESS** 012061 Inhibitory activity of Sargassum hystrix extract and its chloroform fractions on inhibiting the α-glucosidase activity Rosiana Nafilatul Azizah, Amir Husni and Siti Ari Budhiyanti View article 🄼 PDF **★** View abstract **OPEN ACCESS** 012062 Sungkur rolling ship with pushing operation method for fish and shrimp catching in the coastal waters Rusmilyansari, Erwin Rosadi, Iriansyah and Aulia Azhar Wahab View article PDF **+** View abstract **OPEN ACCESS** 012063 Distribution patterns of gregarine parasitism of wild marine bivalve, *Anadara cornea* (reeve, 1844) concerning seasonality and water quality Mohd Ihwan Zakariah, Hassan Mohd Daud, Reuben Sunil Kumar Sharma, Mhd. Ikhwanuddin and Marina Hassan 🄼 PDF **★** View abstract View article **OPEN ACCESS** 012064 Blue-forest in mangrove area at Kuri Caddi hamlet, Nisombalia Village, Maros Regency, South Sulawesi, Indonesia Andi Hurul Auni Usman, Meta Dilianti Palimbunga, Basran Nur Basir, Aswar, Ma'rifa Baharuddin and Ira Taskirawati **+** View abstract View article 🔼 PDF **OPEN ACCESS** 012065 Impact of tsunami Sunda Strait to coastal tourism in Tanjung Lesung Special Economic Zone Pandeglang Regency Banten Province LS Mulyawati, L Adrianto, K Soewandi and HA Susanto View article 🄁 PDF **+** View abstract

OPEN ACCESS 012066

Exploitation level of shortfin scads fish (*Decapterus macrosoma*) caught with purse seine in Bulukumba waters, South Sulawesi

Andi Asni, Ihsan, Najamuddin and Mohammad Tauhid

T view abstract  = view article   FDF	
OPEN ACCESS	012067
Environmental characteristics and management challenges of brackishwater fish ponds in Cirebon Regency, West Java Province, Indonesia: a fine-scale GIS Approach	
Tarunamulia, Hasnawi, R Asaf and A Faizal	
<b>+</b> View abstract       Image: Post of the post o	
OPEN ACCESS	012068
Satellite image analysis and GIS approaches for tsunami vulnerability assessment	
A B Sambah, L Tri Djoko and R Bayu	
<b>+</b> View abstract       ▼ PDF	
OPEN ACCESS	012069
Projective mapping and descriptive analysis of commercial fish floss in Yogyakarta Region	
Wahdan Fitriya and Nurfitri Ekantari	
<b>+</b> View abstract       ☑ View article       ☑ PDF	
OPEN ACCESS	012070
Law enforcement for fisheries crime (illegal fishing) through a transcendental approach	
Muhammad Amin Hanafi, Absori and Khuzaifah Dimyati	
<b>+</b> View abstract          ∑	
OPEN ACCESS	012071
Implementation of Participatory Policy through Quality Awareness and Quarantine Community Movement (Gemasatukata) in Untia Village, Makassar City	
Wahdania Suardi and Mardiansyah	
+ View abstract	
OPEN ACCESS	012072
Enhanching small-scale community for coastal management in Puntondo Bay, Indonesia	
Achmad Zamroni, Tenny Apriliani, Risna Yusuf and Nendah Kurniasari	
<b>+</b> View abstract          ∑	
OPEN ACCESS	012073
Fisheries cooperative as a catalyst for economic improvement of fishermen society	
B A J Gosari, A Wahid, Firman and A S Cangara	
<b>+</b> View abstract       ▼ PDF	
OPEN ACCESS	012074
Syirkah of Catfish, Profit or Loss?	+

Firman, B A J Gosari and A Wahid		
<b>→</b> View abstract     Image: View are the properties of the propert	ticle PDF	
OPEN ACCESS		012075
	thys oxycephalus) in the central Makassar Strait fishing	
ground using drifting gillnet		
M Palo, Najamuddin, M Zainuddi	n, S A Farhum and A A Marimba	
<b>→</b> View abstract     Image: Property of the property of th	ticle 🔁 PDF	
OPEN ACCESS		012076
Optimization of temperature a	nd time in carrageenan extraction of seaweed	
( <i>Kappaphycus alvarezii</i> ) using	ultrasonic wave extraction methods	
Mahyati and Abdul Azis		
<b>+</b> View abstract     ■ View ar	ticle 🔁 PDF	
OPEN ACCESS		012077
Catch marketing analysis of Fr District, South Sulawesi Provir	igate tuna ( <i>Auxis thazard</i> ): caught by lift-net at Bone ice-Indonesia	
Nurdin Kasim, Budiyati and Khaii	rudin Isman	
<b>→</b> View abstract     Image: Street of the properties of the proper	ticle 🔁 PDF	
OPEN ACCESS		012078
Histopathology of liver and into Polluted by nickel and iron in L	estine of pangkilan bare fish ( <i>Oryzias matanensis</i> ) ake Matano, South Sulawesi	
Ummi Fahmi, Irma Andriani, Shel Dwi Kesuma Sari	ly Salmah, Triany Hastuti Hatta, Sharifuddin Bin Andi Omar ar	nd
<b>→</b> View abstract     Image: Property of the property of th	ticle PDF	
OPEN ACCESS		012079
Stability of chocolate bars fort	ified with nanocapsules carotenoid of Spirulina platensi	S
Nurfitri Ekantari, Siti Ari Budhiyar	ıti, Wahdan Fitriya, Asep Bayu Hamdan and Ciacia Riaty	
<b>→</b> View abstract     Image: Property of the property of th	ticle 🔁 PDF	
OPEN ACCESS		012080
Implementation of coral propa	gation for coral reef garden in Nusa Dua, Bali	
E E Ampou, P Hutasoit, N Janetsk	i, S Yusuf, A Damar, C Petta and A A Hutahaean	
<b>→</b> View abstract	ticle PDF	
OPEN ACCESS		012081
Repair technique for wooden f	ishing boats using fibreglass	
Sunardi, Sukandar, E Sulkhani Y		
<b>+</b> View abstract     ■ View ar		

Reprint services from Curran Associates

Contact us

#### **IOP**science

This site uses cookies. By continuing to use this site you agree to our use of cookies. To find out more, see our Privacy and Cookies policy.

▲ NOTICE: Our engineering team is currently investigating significant increases in our website traffic. As they do so, it is possible that you will experience a degraded performance on IOPscience. We appreciate your patience as we work to resolve this situation

#### **PAPER • OPEN ACCESS**

# Antioxidant, antibacterial and antifungal activity of edible coating chitosan-galactose complex

Rieny Sulistijowati<sup>1</sup>, Rahim Husain<sup>1</sup>, Muhammad Cakra Datau<sup>2</sup> and Kusbidinandri<sup>2</sup> Published under licence by IOP Publishing Ltd

IOP Conference Series: Earth and Environmental Science, Volume 370, The 2nd International Symposium on Marine Science and Fisheries (ISMF2) - 2019 22 June 2019, Makassar, Indonesia

rienysulistijowati@ung.ac.id

Rieny Sulistijowati et al 2019 IOP Conf. Ser.: Earth Environ. Sci. 370 012032

https://doi.org/10.1088/1755-1315/370/1/012032

Buy this article in print

### **Abstract**

The purpose of this research was to observe the antioxidant, antibacterial and antifungal activity of an edible coating chitosan galactose complex. The treatments were: A Control chitosan; B Control commercial chitosan; C Chitosan with 0.5 g Galactose; D Chitosan with 1 g Galactose; and E Chitosan with 1.5 g Galactose. The coatings were evaluated using in-vitro testing. The parameters analysed were antioxidant activity (DPPH method), antibacterial and anti fungal activity (inhibition zone method). The result showed that the 1 g galactose-chitosan complex performed better as an antioxidant than

<sup>&</sup>lt;sup>1</sup> Faculty of Marine Science and Fisheries, Universitas Negeri Gorontalo, Indonesia

<sup>&</sup>lt;sup>2</sup> Graduate Student, Faculty of Marine Science and Fisheries, Universitas Negeri Gorontalo, Indonesia

chitosan. Antioxidant analysis with the DPPH method found  $IC_{50}$  values of 43.20 – 73.15 ppm, with chitosan galactose complex (D) as the best antioxidant among the tested treatments. Antibacterial activity of the chitosan galactose complex (D) against pathogen bacteria from tilapia fillets produced a 12 mm inhibition zone. Antifungal activity of the chitosan galactose complex (D) against pathogenic fungi from smoked fish produced an 18 mm inhibition zone. This chitosan galactose complex could be used as a natural food preservative.

Export citation and abstract

BibTeX

RIS



Content from this work may be used under the terms of the Creative Commons Attribution 3.0 licence. Any further distribution of this work must maintain attribution to the author(s) and the title of the work, journal citation and DOI.

### References

- [1] Sari S R, Baehaki A and Lestari S D 2013 Antioxidant Activity of Chitosan Monosaccharides Complex (Chitosan Monosaccharides Complex *J. Fishtech* **2** Google Scholar
- [2] Rao M S, Chander R and Sharma A 2005 Development of shelf-stable intermediatemoisture meat products using active edible coating and irradiation and mayonnaisebased shrimp salads *J. Food Prot.* 63 202-9 Google Scholar
- [3] Li C B, Hein S and Wang K 2008 Biosorption of chitin and chitosan *Mater. Sci. Technol.* **24** 1088-99

Crossref Google Scholar

- [4] Tias F N 2010 *Antioxidantm activity and bioactive compound Melo sp.* (Institut Pertananian Bogor)
  Google Scholar
- [5] Molyneux P 2004 The Use of The Stable Free Radical Dipenylpicrylhydrazyl (DPPH) for Estimating Antioxidant Activity Songklanakarin J. Sci. Technol. 26 211-9 Google Scholar

[6] Kanatt S R, Chander R and Sharma A 2007 Chitosan glucose complex-anovel food preservative Food Chem. 106 521 8-521 Crossref Google Scholar

Export references: BibTeX RIS

#### **PAPER • OPEN ACCESS**

# Antioxidant, antibacterial and antifungal activity of edible coating chitosan-galactose complex

To cite this article: Rieny Sulistijowati et al 2019 IOP Conf. Ser.: Earth Environ. Sci. 370 012032

View the <u>article online</u> for updates and enhancements.

doi:10.1088/1755-1315/370/1/012032

## Antioxidant, antibacterial and antifungal activity of edible coating chitosan-galactose complex

#### Rieny Sulistijowati<sup>1</sup>, Rahim Husain<sup>1</sup>, Muhammad Cakra Datau<sup>2</sup>, Kusbidinandri<sup>2</sup>

<sup>1</sup>Faculty of Marine Science and Fisheries, Universitas Negeri Gorontalo, Indonesia <sup>2</sup>Graduate Student, Faculty of Marine Science and Fisheries, Universitas Negeri Gorontalo, Indonesia

Email: rienysulistijowati@ung.ac.id

**Abstract** The purpose of this research was to observe the antioxidant, antibacterial and antifungal activity of an edible coating chitosan galactose complex. The treatments were: A Control chitosan; B Control commercial chitosan; C Chitosan with 0.5 g Galactose; D Chitosan with 1 g Galactose; and E Chitosan with 1.5 g Galactose. The coatings were evaluated using invitro testing. The parameters analysed were antioxidant activity (DPPH method), antibacterial and anti fungal activity (inhibition zone method). The result showed that the 1 g galactose-chitosan complex performed better as an antioxidant than chitosan. Antioxidant analysis with the DPPH method found IC<sub>50</sub> values of 43.20 – 73.15 ppm, with chitosan galactose complex (D) as the best antioxidant among the tested treatments. Antibacterial activity of the chitosan galactose complex (D) against pathogen bacteria from tilapia fillets produced a 12 mm inhibition zone. Antifungal activity of the chitosan galactose complex (D) against pathogenic fungi from smoked fish produced an 18 mm inhibition zone. This chitosan galactose complex could be used as a natural food preservative.

#### 1. Introduction

Most food packaging commonly used today is plastic. Plastics can endanger health and cause environmental pollution. To fulfil the demand for safe and environmentally friendly packaging materials, edible packaging based on chitosan has been developed. Edible coating is a type of packaging used as a semi-wet food coating for fruits and other fresh produce. Edible film is a thin and continuous layer formed through polymer chain interaction that produces a larger and more stable polymer aggregate. The chitosan packaging is both edible and biodegradable, and can be used as a coating or as an edible film.

Chitosan is commonly isolated from shrimp and crab waste, including the shells of these crustacea, through chitin deacetylation. Chitosan is a compound which has a positively charged free amino group that can bind to a negative charge on the microbial cell wall. This makes chitosan widely used in various fields, especially for preservation [1]. However, chitosan has several disadvantages, one of which is that it is not good at producing antioxidants; furthermore, in some applications, chitosan tends to be fragile and easily broken. These disadvantages can be overcome by adding materials to modify and enhance the properties of chitosan [2].

With the right modifications, the antioxidant and antimicrobial properties of chitosan-based compounds can be far superior to those of pure chitosan. The presence of amino groups and hydroxyl in chitosan means that chitosan can easily be chemically modified to produce chitosan derivatives.

Content from this work may be used under the terms of the Creative Commons Attribution 3.0 licence. Any further distribution of this work must maintain attribution to the author(s) and the title of the work, journal citation and DOI.

doi:10.1088/1755-1315/370/1/012032

These modifications can be produced through physical or chemical processes and are expected to improve the performance of chitosan and maintain its stability [3]. Some researchers have developed modification methods such as the addition of monosaccharides, glycerol and organic acids to improve the antimicrobial and antioxidant performance of chitosan. For example, a study by [1] concluded that a chitosan-galactose complex had the best antioxidant performance, with the intensity of brownish colour ranging from 0.031-0.224, while the antioxidant activity (measured with the DPPH method) was 92-131 ppm and the reduction power was 1,059-1,274. This study aimed to determine the antioxidant, antibacterial and antifungal activity of a range of chitosan-galactose complexes proposed for use as edible coatings.

#### 2. Materials and Methods

This study was conducted at the Faculty of Marine Science and Fisheries, Universitas Negeri Gorontalo, in Gorontalo, Indonesia, and lasted for two months. The chitosan-galactose complex edible coatings were produced at the Faculty of Marine Science and Fisheries. The antibacterial, antifungal and antioxidant properties were tested at the Pharmaceutical Laboratory, Faculty of Sport and Health. The materials used to produce the edible coating complex were chitosan from vannamei shrimp shells, 1% acetic acid, galactose and 250 mL of distilled water. The materials used for antibacterial and antifungal activity tests were distilled water, Butterfield phosphate-buffer and Plate Count Agar (PCA) media, Potato dextrose Agar (PDA), sterile disc paper, physiological NaCl, sterile distilled water. The tools used were hot plate, magnetic stirrer, FTIR Spectroscopy (Bruker Tensor 37), oven (Yamato DV 40), incubator, vortex (Thermo Scientific), sterilization cabinet (Pathfinder).

The galactose was added to the chitosan in various concentrations. The treatments were: A Control chitosan; B Control commercial chitosan; C Chitosan with 0.5 g Galactose; D Chitosan with 1 g Galactose; and E Chitosan with 1.5 g Galactose. The coatings were evaluated using in-vitro testing. The parameters analysed were the antioxidant activity, tested with the DPPH method, and the antibacterial and antifungal activities both tested with an inhibition zone method using in-vitro testing. Antibacterial activity was tested on bacterial isolates from contaminated tilapia fillets, while antifungal activity was tested on pathogenic fungi isolates from smoked skipjack tuna. The data were analysed quantitatively.

#### 2.1. Antioxidant Activity Test Procedure

Testing of antioxidant activity followed the protocols in [4] with modifications to the concentrations of the extracts of the sample mother liquor, the comparative antioxidants (Vitamins C and E) and the Diphenylpycrilhydrazil (DPPH) concentration. The sample extract solutions (pure chitosan, commercial chitosan, samples C, D, E and F) were prepared with a concentration of 1000 ppm, and then diluted to concentrations of 50, 75, and 100 ppm. Comparative antioxidants (Vitamin C and E) were made to a concentration of 1000 ppm and then diluted to concentrations of 50, 75, 100 ppm. The DPPH solution was made by dissolving DPPH crystals in ethanol as a solvent, with a concentration of 0.05 mM. The process of making the DPPH 0.05 mM solution was carried out in conditions with a low-temperature and protection from sunlight.

Aliquots of 4.5 ml were taken from the test solution or comparator and were reacted with 0.5 ml of DPPH 0.05 mM solution in a test tube. The mixture was incubated at 37°C for 30 minutes, and then the absorbance was measured using Uv-Vis spectrophotometry at a wavelength of 519 nm. The antioxidant activity of each sample and comparative antioxidant vitamins C and E was expressed as percentage (%) inhibition, calculated using the following formula:

% inhibition= 
$$\frac{\text{absorbance blanko-absorbance}}{\text{absorbance sample blanko}} x 100 \%$$

Linear regression of sample inhibitory percentages versus concentration values (extracts or comparative antioxidants of Vitamin C and E) was performed with inhibitory percentages plotted on the x axis and concentration values on the y axis. The linear regression equation obtained in the form

doi:10.1088/1755-1315/370/1/012032

of an equation of the form y = a + bx was used to determine the IC50 of each sample, where the IC50 value is the concentration of the sample (extract or comparative antioxidant Vitamins C and E) which reduced DPPH radicals to 50% of the initial concentration by taking the 'y' value of 50 and the corresponding value of x as the IC50 [4].

#### 2.2. Antibacterial and antifungal activity test procedures

Antibacterial activity tests were conducted on bacterial isolates from contaminated tilapia fillet and antifungal activity tests were conducted on fungal isolates from smoked skipjack tuna. The inhibition zone method of in-vitro testing was implemented on agar plates. The diameter of the inhibition zone produced by each treatment (chitosan or chitosan-galactose compound) was measured.

#### 3. Results

The test results are shown in Tables 1 to 3.

**Table 1.** Antioxidant properties of edible coating compounds measures by reduction on DPPH.

Edible coating formulation	IC <sub>50</sub> (ppm)	Effectiveness
A Control chitosan	112.06	Average
B Control commercial chitosan	358.36	Low
C Chitosan-Galactose 0.5 g	56.82	Strong
D Chitosan-Galactose 1 g	43.20	Very strong
E Chitosan-Galactose 1.5 g	73.15	Strong
F Chitosan-Galactose 2 g	85.30	Very strong
G Vitamin C	16.00	Very strong
H Vitamin E	475.70	Low

**Table 2**. Edible coating antibacterial activity test results.

Edible Coating formulation	Inhibition Zone (mm)	Effectiveness
A Control chitosan	8	Average
B Control commercial chitosan	9	Average
C Chitosan-Galactose 0.5 g	10	Strong
D Chitosan-Galactose 1 g	12	Strong
E Chitosan-Galactose 1.5 g	10	Strong
F Chitosan-Galactose 2 g	11	Strong

**Table 3**. Antifungal Activity Test Results.

Edible Coating formulation	Inhibition Zone (mm)	Effectiveness
A Control chitosan	8	Average
B Control commercial chitosan	12	Strong
C Chitosan- Galactose 0.5 g	11	Strong
D Chitosan- Galactose 1 g	18	Very strong
E Chitosan- Galactose 1.5 g	14	Strong
F Chitosan- Galactose 2 g	15	Strong

#### 4. Discussion

Table 1 shows than the antioxidant activity differed between the chitosan control solution and the chitosan galactose complex formulations. The IC50 values ranged from 43.20 ppm to 73.15 ppm. Treatment D produced the lowest  $IC_{50}$  of 43.20 ppm while treatment B produced the highest  $IC_{50}$  value of 358.36 ppm. The lower the  $IC_{50}$ , the more active the sample tested as an antioxidant compound [5];

doi:10.1088/1755-1315/370/1/012032

in the test used, the smaller the  $IC_{50}$  value, the greater the ability of the sample to soak up free radicals (50% of the DPPH compounds). This shows that the 1g galactose chitosan complex (treatment D) had the highest antioxidant activity. The treatments with the second and third highest antioxidant activities were C (56.82 ppm) and (E 73.15) ppm while the control (pure chitosan) treatment had a much higher  $IC_{50}$  value of 112 ppm.

Table 2 shows that the antibacterial activity of all the chitosan-galactose compounds (0.5 - 2g galactose) effectively inhibited the bacterial pathogens from the tilapia fillet. While several physical and chemical modifications of chitosan can be expected to improve its performance and can maintain its stability [3], these results show that the addition of galactose can produce antioxidant and antimicrobial activity that is more effective than that of chitosan alone. The presence of amino and hydroxyl groups in chitosan enables chitosan to be easily chemically modified; for example, the addition of 1% glucose in chitosan 1% and sterilised acetic acid 1% can produce a chitosan glucose complex which is proven to be able to fight food-destroying bacteria, fungi and pathogenic bacteria, and also contains antioxidants. While the addition of various sugars (glucose, fructose, lactose, arabinose and galactose) can inhibit the bacteria *Pseudomonas aeruginosa*, *Staphylococcus aureus*, *Escherichia coli* and *Bacillus cereus* [6]. This study showed that a range of chitosan-galactose complex formulae could enhance the food preservative properties of chitosan; however the formulation with 1 g galactose (formula or treatment D) produced the best results in terms of antioxidant, antibacterial and antifungal properties.

#### 5. Conclusion

Edible coating chitosan galactose complex with 1 g galactose (formula or treatment D in this study) could be used as a natural preservative and packaging material. Antioxidant analysis with DPPH method gave an  $IC_{50}$  of 43.20 ppm, with a 12 mm inhibition zone showing strong inhibition of pathogenic bacteria from tilapia fillets. Antifungal activity of the chitosan galactose complex (D) was very strong against pathogenic fungi from smoked fish, with an 18 mm inhibition zone.

#### Acknowledgements

The authors wish to thank the Directorate General of Research of the Ministry of Technology, Research and Higher Education of the Republic of Indonesia as sponsors of the 2019 fiscal year postgraduate grant which supported this research.

#### References

- [1] Sari S R, Baehaki A and Lestari S D 2013 Antioxidant Activity of Chitosan Monosaccharides Complex (Chitosan Monosaccharides Complex) *J. Fishtech* 2
- [2] Rao M S, Chander R and Sharma A 2005 Development of shelf-stable intermediate-moisture meat products using active edible coating and irradiation and mayonnaise-based shrimp salads *J. Food Prot.* **63** 202–9
- [3] Li C B, Hein S and Wang K 2008 Biosorption of chitin and chitosan *Mater. Sci. Technol.* **24** 1088–99
- [4] Tias F N 2010 Antioxidantm activity and bioactive compound Melo sp. (Institut Pertananian Bogor)
- [5] Molyneux P 2004 The Use of The Stable Free Radical Dipenylpicrylhydrazyl (DPPH) for Estimating Antioxidant Activity *Songklanakarin J. Sci. Technol.* **26** 211–9
- [6] Kanatt S R, Chander R and Sharma A 2007 Chitosan glucose complex-anovel food preservative *Food Chem.* **106**: **521** 521–8