turnitin

Digital Receipt

This receipt acknowledges that Turnitin received your paper. Below you will find the receipt information regarding your submission.

The first page of your submissions is displayed below.

Submission author:	M R Katili, V Pateda, M G Djafri, And	
Assignment title:	For writers	
Submission title:	Measuring the capability level of IT	
File name:	JPhysConfSer1387_01202	
File size:	492.05K	
Page count:	6	
Word count:	2,360	
Character count:	12,569	
Submission date:	19-May-2020 04:26AM (UTC+0300)	
Submission ID:	1327421463	

	Series
PAPER · OPEN ACCESS	
Measuring the capability COBIT 5 at Universitas	r level of IT governance: a research study of Negeri Gorontalo
To cite this article: M R Katili et al 2019 J. Phys.:	Conf. Ser. 1387 012021
View the article online for updates and enhancen	nents.
	lop ebooks [™]
	Bringing you innovative digital publishing with leading void to create your essential collection of books in STEM resea

Measuring the capability level of IT governance: a research study of COBIT 5 at Universitas Negeri Gorontalo

by M R Katili, V Pateda, M G Djafri, And L N Amali

Submission date: 19-May-2020 04:26AM (UTC+0300) Submission ID: 1327421463 File name: J._Phys.__Conf._Ser._1387_012021_10.pdf (492.05K) Word count: 2360 Character count: 12569 Journal of Physics: Conference Series

PAPER · OPEN ACCESS

Measuring the capability level of IT governance: a research study of COBIT 5 at Universitas Negeri Gorontalo

8 To cite this article: M R Katili et al 2019 J. Phys.: Conf. Ser. 1387 012021

View the article online for updates and enhancements.



IOP ebooks[™]

Bringing you innovative digital publishing with leading voices to create your essential collection of books in STEM research.

Start exploring the collection - download the first chapter of every title for free.

This content was downloaded from IP address 103.26.12.86 on 20/12/2019 at 02:23

IOP Publishing doi:10.1088/1742-6596/1387/1/012021

Measuring the capability level of IT governance: a research study of COBIT 5 at Universitas Negeri Gorontalo

M R Katili¹, V Pateda¹, M G Djafri¹, and L N Amali¹

¹Department of Informatics Engineering, Faculty of Engineering, Universitas Negeri Gorontalo

Abstract. Nowadays, Information Technology Governance (ITG) has been massively performed in various organizations. ITG itself reflects the existence of management and utilization of the IT activities to the achievement of the goals of the organization. Nevertheless, the evaluation of ITG at the Universitas Negeri Gorontalo (UNG) has still not been carried out systematically. To resolve the issue of evaluation efforts required to use the COBIT 5. The purpose of this research is to find out IT governance at UNG and to measure the extent of the capability of ITG at UNG. The approach of this research descriptive by using quantitative and qualitative data. The results of this study indicate that the level of IT management capabilities at UNG is level 3 (7ablished Process), which means that the IT management process has been carried out following a defined standard process and enabling the achievement of process results. Based on the results obtained, recommended corrective steps can be taken by the organization management so that the level of capability of the DSS and MEA processes can be increased so that IT utilization in UNG becomes more optimal to avoid the risk of failure from IT implementation.

1. Introduction

Currently, Universitas Negeri Gorontalo (UNG) has been using various IT applications in the implementation of activities to achieve its vision and mission as an organization. Several IT applications (information system) used in UNG are SIAT, SITU, SIRBA, etc [1]. Nevertheless, to ensure the synchronization between IT strategy and organization strategy, it is known that IT governance, as stipulated by the current regulation, is yet to be applied as stipulated in government regulation. For instance, implementation of IT operations at UNG is yet to have an SOP in its development, maintenance, and impact. This has made it difficult to measure service performance as an implication of the IT application. In addition, implementation of IT needs large investment and therefore, needs an appropriate IT governance (ITG) mechanism for its utilization to support the attainment of the organizational strategic plan, to achieve the vision, mission, and objectives of the organization [2-5].

Measuring capability level of ITG is intended to provide information related to the capability of the IT process as well as target to carry out improvement based on the needs of the organization. Assessment or measurement of processes is stated in the level of capability to increase rigor and reliability in conducting review toward the IT processes. Performance of processes related to the management can be measured. Thus, it can be known whether those processes are within 4 e correct path to achieve objectives. To find out the extent of IT processes management and to increase the quality 4 information system implementation at UNG, it is considered as important to carry out a study to measure the IT governance capability level at UNG. In this study, the capability level of IT is carried out by using the C7BIT 5 (Control Objectives for Information and Related Technology) framework [6] and is focused on the domain of DSS (Deliver, Service, and Support) namely: the processes of



Content from this work may be used under the terms of the Creative Commons Attribution 3.0 licence. Any further distribution of this work must maintain attribution to the author(s) and the title of the work, journal citation and DOI. Published under licence by IOP Publishing Ltd 1

 International Conference on Education, Science and Technology 2019

 Journal of Physics: Conference Series
 1387 (2019) 012021

IOP Publishing

doi:10.1088/1742-6596/1387/1/012021

DSS01, DSS02, and DSS03 and MEA (Monitor, Evaluate, and Assess) domain, that is on the processes of MEA01, MEA02, and MEA03.

2.5 iterature review

2.1. IT governance

IT Governance is the organizational capacity exercised by the board, executive management and IT management to control the formulation and implementation 12 IT strategy and in this way ensure the fusion of business and IT [2]. Meanwhile, according to [6], IT governance is specifying the decision rights and accountability framework to encourage desirable behavior in the use of IT.

The importance of IT governance [6] is:

- IT governance can increase the effectiveness of management activities in various areas.
- Focusing IT on supporting organization strategy.
- Proper IT governance can become accountable in each produced decision in all aspects related to IT activities.
- IT can encourage the emergence of new business opportunities for the organization.
- Effective IT governance can create a mechanism to find out the value of IT.
- IT governance can create a clear and transparent decision-making process related to IT.

2.2. COBIT 5 and capability dimension

COBIT 5 is the newest generation, which combines ISACA related to IT governance and management. COBIT 5 is a general and applicable protocol for all types of the organization regardless of it 11 ze. The framework of COBIT 5 has five principles [7] as follow:

- Meeting stakeholder needs
- Covering the enterprise end-to-end
- Applying a single integrated framework
- Enabling a holistic approach
- Separating governance from management

Capability model within COBIT 5 is based on ISO/IEC 15504, the standard on Software Engineering and Process Assessment Model. The capability level itself is a model that describes how a core process in an organization is implemented. In addition, it also provides measurement on the performance of processes within the governance or management area. Within COBIT 5, there are six leves of capability [7] as listed below:

- 1. Level 0 (Incomplete Process). This process is not implemented or fail to achieve the process objectives.
- 2. Level 1 (Performed Process). The process is implemented and achieves the process objectives.
- 3. Level 2 (Managed Process). The currently implemented process managed, monitored, and adjusted. The appropriate produces are maintained and controlled.
- 4. Level 3 (Enablished Process). The previously managed process is now implemented using the process that is able to achieve its objectives.
- 5. Level 4 (Predictable Process). The currently implemented and established process is now operable in defining the limit to achieve the process result.
- Level 5 (Optimizing Process). The process predicted and described before is continuously improved to fulfill the currently relevant business objectives.
- 2.3. Deliver, Service, and Support (DSS)

DSS domain is one of the domains in COBIT 5 that includes management of IT enterprise. DSS domain focuses on data delivery, service, and support provid 6 for effective and efficient information system [7]. Processes within DSS domain itself consist of six processes namely: DSS01 (Manage Operation), DSS02 (Manage Service Request and Incidents), DSS03 (Manage Problem), DSS04 (Manage Continuity), DSS05 (Manage Security Services), and DSS06 (Manage Business Process

International Conference on Education, Science	ce and Technology 2019	IOP Publishing
Journal of Physics: Conference Series	1387 (2019) 012021	doi:10.1088/1742-6596/1387/1/012021

Control). In this study, three domain processes are selected as its focus namely: DSS01, DSS02, and DSS03.

2.4. Monitor, Evaluate, and Assess (MEA)

MEA domain focuses on monitoring the IT governance process, planning and implementation of IT. This domain refers to performance management, internal monitoring and controlling, olgitience toward governance and regulation [7]. MEA domain consists of three processes namely: MEA01 (Monitor, Evaluate and Assess Performance and Conformance), MEA02 (Monitor, Evaluate and Assess the System of Internal Control), and MEA03 (Monitor, Evaluate and Assess Compliance with External Requirements).

3. Research Method

This study uses the descriptive quantitative-qualitative method [8]. This study is carried out through stages as shown in Figure 1. The respondents in this study are the personnel who meet the RACI criteria [9]. RACI stands for responsible, accountable, consult, and inform. The total number of respondents in this study is 57 people.

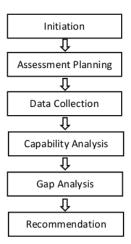


Figure 1. Research Stage Scheme

4. Findings and discussion

4.1. Capability Level Analysis Capability level arta sis is used to measure the capability level of the process in DSS and MEA domains at UNG based on the data obtained from the respondents. In the measurement of the capability level of IT governance in UNG, the questionnaire was used as the data collection method with the index value for each measured criteria. The measurement to determine the index of each process domain governed is presented in table 1.

Table 1. Capability level of DSS and MEA domains

DSS	Index	MEA	Index
DSS01	3.53	MEA01	3.35
DSS02	3.19	MEA02	3.37
DSS03	3.39	MEA03	3.37
Total	10.4	Total	10.9
Index average	3.47	Index average	3.63

International Conference on Education, Science and Technology 2019IOP PublishingJournal of Physics: Conference Series1387 (2019) 012021doi:10.1088/1742-6596/1387/1/012021

Based on the data recapitulation in Table 1, the capability level in DSS domain is concluded as follow: 1. Capability level value in DSS01 process is in level 4 with the maturity value of 3.53.

- 2. Capability level value in DSS02 process is in level 1 with the maturity value of 3.19.
- 3. Current Capability level value in DSS03 process is within level 3 with the maturity index of 3.39.

Meanwhile, the capability level for MEA domain is concluded as follow:

- 1. Current capability level value in MEA01 process, the current maturity level is in level three which repeated but intuitively with the maturity index of 3.35.
- 2. In an internal control system (MEA02) the current maturity level is in level 3 but repeated intuitively with the maturity index of 3.37.
- 3. The current maturity level for compliance with the external requirement (MEA03) tends to points out to level 3 with intuitive repletion and the maturity index of 3.37.

4.2. Gap Analysis

Current Capability is an average value of as is maturity level whereas expected capability is an average value from the expected maturity (to be). The gap analysis in DSS and MEA domains are presented in table 2.

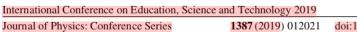
Domain	Process	Current Capability	Expected Level	Gap
DSS01	Manage operation	3,53	5	1,47
DSS02	Manage service, request, and incidents	3,19	4	0,81
DSS03	15 nage problem	3,39	4	0,61
MEA01	Performance and	3.35	4	0.65
	conformance			
MEA02	Stem of internal control	3.37	4	0.63
MEA03	Compliance with external requirements	3.37	4	0.63

Table 2. Gap analysis in DSS and MEA domains

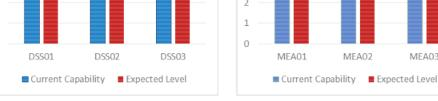
From Table 2 it is evident that current capability level for each process in DSS and MEA domains overall is within level 3 (repeatable). This can be said that the IT governance in UNG has been carried out but yet optimized. IT governance has a repetitive pattern in the management of activities related to IT governance. However, the existence has not been properly and formally defined, thus inconsistency often happens.

Based on the measurement of maturity level, it is obtained that the gap lies within the IT application maturity, which has been implemented. The largest gap lies in the process of Manage Operation in DSS domain, whereas, the smallest gap lays in Manage Problem in DSS domain. This large gap in the process of Manage Operation shows that IT applications implemented in UNG are not flexible to the demand for changes and dynamics that happens in the institution. In addition, the lack of IT operator capability in managing the problems influences the lack of IT operators' capability in identifying and anticipating changes that might happen. Representation of maturity level mapping in DSS domain (figure 2a) and MEA (figure 2b) is shown in figure 2.

Above all, the measurement on the maturity level of information system in this study shows that the maturity level of IT in UNG on the processes within DSS and MEA are far below the expected level, the 5.0 or the 4.0.







(a) DSS

3,19

(b) MEA

IOP Publishing

MEA03

Figure 2. Representation diagram of capability level mapping

5. Conclusi

5

4

3.53

This study on the measurement of capability level in current IT Governance (as is) is within the Enablished Process and is far below the expected maturity level (to be). The gap lays on the ability of the operators in managing the operation and managing the problems. Therefore, personnel and users' knowledge and skill in IT application need to be improved through routinely scheduled training. In addition, the UNG management commitment toward utilization of IT needs to be improved to pay more attention to the utilization of IT in this institution.

6. References

- Tim TIK UNG 2016 Blueprint ICT UNG (Gorontalo: Universitas Negeri Gorontalo) [1]
- Van Grembergen W and De Haes S 2007 Implementing Information Technology Governance: [2] Models, Practices, and Cases (USA: IGI Publishing Hershey, PA)
- Surendo K 2009 Implementasi Tata Kelola Teknologi Informasi (Bandung: Informatika) [3]
- [4] Amali L N and Katili M R 2018 Identification of Influential Factors in Implementing IT Governance: A Survey Study of Indonesian Companies in the Public Sector Interdisciplinary Journal of Information Knowledge, and Management (IJKM) 13 pp 61-77
- Putri R E 2016 Penilaian Kapabilitas Proses Tata Kelola TI Berdasarkan Proses DSS01 Pada [5] Framework COBIT 5 Jurnal CoreIT 2(1) pp 41-54
- Weill P and Ross J W 2004 IT Governance, How Top Performers Manage IT Decision [6] Rights for Superior Results (Boston: Harvard Business School Press)
- ISACA 2012 COBIT 5: A Business Framework for the Governance and Management of [7] Enterprise IT (USA: ISACA).
- [8] Creswell J W 2009 Research Design: Qualitative, Quantitative, and Mixed Methods Approaches (3rd ed.). (California USA: Sage publications).
- [9] ISACA 2012 Cobit Process Assessment Model (PAM): using COBIT 5 (USA: ISACA)

Measuring the capability level of IT governance: a research study of COBIT 5 at Universitas Negeri Gorontalo

ORIGIN	ALITY REPORT	
	5% 18% 17% 22 ARITY INDEX INTERNET SOURCES PUBLICATIONS STUDE	% INT PAPERS
PRIMA	RY SOURCES	
1	Submitted to Academic Library Consortium Student Paper	6%
2	WWW.er-c.org Internet Source	2%
3	Submitted to RDI Distance Learning Student Paper	2%
4	Submitted to Universitas Gunadarma	2%
5	ppia-uow.org Internet Source	2%
6	"Implementation of COBIT 5.0 for Information System Analysis in Pakuan University", International Journal of Recent Technology and Engineering, 2019 Publication	2%
7	cogito.unklab.ac.id	1%

Submitted to Universitas Sebelas Maret

Student Paper	1%
propertibazar.com Internet Source	1%
Tridoyo, Agustinus Fritz Wijaya. "Analysis of information technology governance e-KTP using COBIT 5 framework", 2017 International Conference on Innovative and Creative Information Technology (ICITech), 2017 Publication	1%
eprints.qut.edu.au Internet Source	1%
docplayer.org Internet Source	1%
Mayang Anglingsari Putri, Ismiarta Aknuranda, Dwi Cahya Astriya Nugraha. "Audit of Information Technology Govemance Using	1%

COBIT 5 Case Study in PT. PLN, Kediri, Indonesia", 2018 International Conference on Sustainable Information Engineering and Technology (SIET), 2018

Publication

Diaz-Ley, M.. "MIS-PyME software measurement capability maturity model -Supporting the definition of software measurement programs and capability

1%

9

10

11

12

13

14

determination", Advances in Engineering Software, 201010/11

Publication

15 Submitted to Fakultas Ekonomi Universitas Indonesia

1%

Student Paper

Exclude quotes	Off	Exclude matches	< 1%
Exclude bibliography	On		